с 1462-205° с

UNITED STATES SECURITIES AND EXCHANGE COMMISSION

Washington, D.C. 20549

FORM 8-K CURRENT REPORT

Pursuant to Section 13 or 15(d) of the Securities Exchange Act of 1934

Date of Report (date of earliest event reported): November 11, 2019

LIBERTY MEDIA CORPORATION

(Exact name of registrant as specified in its charter)

Delaware

(State or other jurisdiction of incorporation or organization)

001-35707 (Commission File Number) **37-1699499** (I.R.S. Employer Identification No.)

12300 Liberty Blvd.

Englewood, Colorado 80112 (Address of principal executive offices and zip code) Registrant's telephone number, including area code: (720) 87545400

Check the appropriate box below if the Form 8-K filing is $\,^{e\,3}$

Item 2.02. Results of Operations and Financial Condition.

On November 11, 2019, Liberty Media Corporation (the "Company") issued a press release (the "Earnings Release") setting forth information, including financial information, which is intended to supplement the financial statements and related Management's Discussion and Analysis of Financial Condition and Results of Operations containussof F of F of F

SIGNATURE

Pursuant to the requirements of the Securities Exchange Act of 1934, as amended, the registrant has duly caused this report to be signed on its behalf by the undersigned hereunto duly authorized.

Date: November 12, 2019

LIBERTY MEDIA CORPORATION


By: /s/ Wade Haufschild Name: Wade Haufschild Title: Vice President




LIBERTY MEDIA CORPORATION REPORTS THIRD QUARTER 2019 FINANCIAL RESULTS

Englewood, Colorado, November 11, 2019 - Liberty Media Corporation ("Liberty Media" or "Liberty") (NASDAQ: LSXMA, LSXMB, LSXMK, FWONA, FWONK, BATRA, BATRK) today reported third quarter 2019 results. Headlines include⁽¹⁾:

- · Attributed to Liberty SiriusXM Group
 - o SiriusXM reported very strong third quarter 2019 financial results
 - Third quarter revenue increased to \$2.0 billion; pro forma growth of 7%
 - Net income of \$246 million; diluted EPS of \$0.05
 - Adjusted EBITDA⁽²⁾ hit record \$657 million, up 12%
 - SiriusXM repurchased \$464 million of common stock in the third quarter
 - SiriusXM increased 2019 revenue, adjusted EBITDA and free cash flow guidance
 - Liberty Media's ownership of SiriusXM stood at 71.5% as of October 29th
 - From August 1st through October 31st, Liberty repurchased 1.4 million LSXMK shares at an average price per share of \$41.68 and total cash consideration of \$60 million
- · Attributed to Formula One Group
 - FIA World Motor Sport Council unanimously approved Formula 1 technical, sporting and financial regulations effective 2021
 - Regulations intended to promote closer racing, more balanced competition and financial sustainability
 - $\circ \qquad 2020 \ \text{race calendar expanded to } 22 \ \text{races}$
 - o Renewed or extended agreements for Italian, Mexican and Spanish races
 - Mercedes secured 6th consecutive Constructors' Championship and Lewis Hamilton won 6th Drivers' Championship title
- · Attributed to Braves Group
 - Braves won 2nd straight NL East division title



Baseball revenue per home game grew in the third quarter of 2019 primarily due to increased ticket and concession sales. Development revenue was modestly lower in the third quarter of 2019 as a result of the sale of the residential development in October 2018 and therefore the loss of its revenue in the current quarter. Operating income and Adjusted OIBDA declined in the third quarter of 2019, as revenue growth was more than offset by elevated operating expenses. The increase in operating expenses was primarily driven by higher player salaries, and to a lesser extent elevated costs due to the opening of the new spring training facility, scouting expenses, increased obligations under MLB's revenue sharing plan and stadium operation costs driven by co




δ

LIBERTY MEDIA CORPORATION BALANCE SHEET INFORMATION September 30, 2019 (unaudited)

		Attributed				
		Liberty		Formula		
		riusXM	Braves	One	Intergroup	Consolidated
		Group	Group	Group	Eliminations	Liberty
				nounts in millio		
Assets						
Current assets:						
Cash and cash equivalents	\$	133	142	419	_	694
Trade and other receivables, net		632	49	97	_	778
Other current assets		225	102	137		464
Total current assets		990	293	653		1,936
Intergroup interest in the Bravpn						
	·		·	·		
				· · · · · · · · · · · · · · · · · · ·		
			·	·		
			·	·		
			·	·		
			·	·		
			·		·	

°Å°0ÐÐP@°å°ðP•0à0ðаÅ`ÐðD°@°ÅÐP På°0ðаÅ`PЀ@ PðЕ€ Pа°P`@•0 @P0€`Pp€P•PðÐ °€•°pp ð••@€0•° €0 @•p ð@ p `€@€ Å@ Å@ Ð •ðÐð€°•°•

Group Group Lib amounts in millions amounts in millions	SiriusXM	Group	One Group	Consolida Liberty M
MA Group Group Group Lib amounts in millions amounts in millions N SIRIUS XM HoP N N		Group	Group	Liberty
Revenue: SIRIUS XM HoP		amounts in r	millions	
SIRIUS XM HoP				
			·	
		. <u></u> .		



.

SCHEDULE 1

To provide investors with additional information regarding our financial results, this press release includes a presentation of Adjusted OIBDA, which is a non-GAAP financial measure, for the Liberty SiriusXM Group, the Braves Group and the Formula One Group, together with reconciliations to operating income, as determined under GAAP. Liberty Media defines Adjusted OIBDA as operating income (loss) plus depreciation and amortization, stock-based compensation, separately reported litigation settlements, restructuring, acquisition and other related costs and impairment numbers.

QUARTERLY SUMMARY

(amounts in millions)		3Q18		3Q19
Liberty SiriusXM Group				
Revenue	\$	1,468	\$	2,011
Operating Income	\$	455	\$	454
Depreciation and amortization	ψ	93	ψ	135
Stock compensation expense		35		66
Adjusted OIBDA	\$	583	\$	655
Formula One Group				
Revenue	\$	647	\$	633
Operating Income	\$	31	\$	32
Depreciation and amortization		118		116
Stock compensation expense		7		6
Adjusted OIBDA	\$	156	\$	154
Braves Group				
Revenue	\$	200	\$	212
Operating Income	\$	45	\$	21
Depreciation and amortization		23		20
Stock compensation expense		4		4
Adjusted OIBDA	\$	72	\$	45
Liberty Media Corporation (Consolidated)				
Revenue	\$	2,315	\$	2,856
Operating Income	\$	531	\$	507
Depreciation and amortization		234		271
Stock compensation expense		46		76
Adjusted OIBDA	\$	811	\$	854

Adjuuuuu	Ò	N j	N ANN ² Ax Aña	U ² due cNPA Ò ² cÒ	xÒ °NA ²cể	Àn x² ox ²xxcUAÔkJÀÖ; Jx x

х